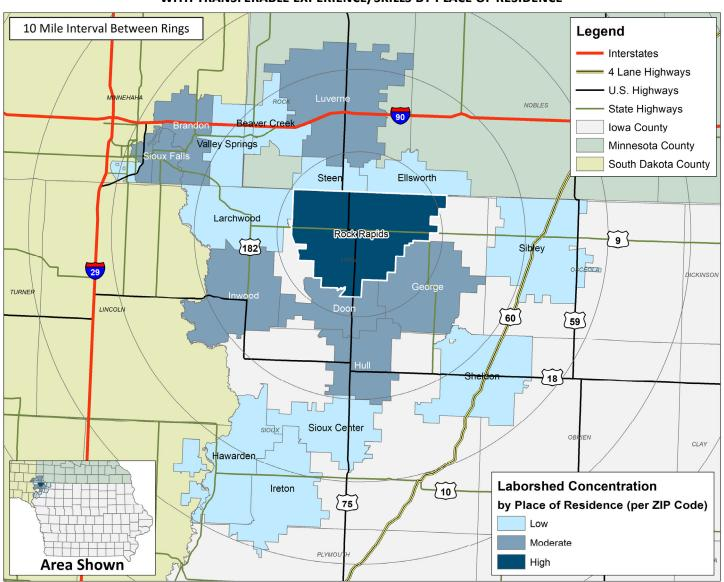
LABOR CHARACTERISTICS WAREHOUSE & DISTRIBUTION

ROCK RAPIDS, IA LABORSHED AREA

CONCENTRATION OF RESPONDENTS WITHIN THE LABORSHED AREA WITH TRANSFERABLE EXPERIENCE/SKILLS BY PLACE OF RESIDENCE



Workers who have transferable experience/skills in the industry are currently commuting an average of 14 miles one way for work. Those who are likely to change/accept employment are willing to commute an average of 21 miles one way for the right employment opportunity.

FOR MORE INFORMATION REGARDING THE ROCK RAPIDS, IA LABORSHED, CONTACT:

Rock Rapids Development Corporation
411 First Ave
Rock Rapids, IA 51246

Phone: (712) 472-4585 | E-mail: development@rockrapids.net www.rockrapids.com



LABOR CHARACTERISTICS

WAREHOUSE & DISTRIBUTION

ESTIMATED AVAILABLE LABOR PER OCCUPATIONAL CATEGORY:

- Aircraft Mechanics and Service Technicians 324
- Bus and Truck Mechanics and Diesel Engine Specialists 325
- Cleaners of Vehicles and Equipment 327
- First-Line Supervisors of Mechanics, Installers, and Repairers 1,295
- First-Line Supervisors of Production and Operating Workers 970
- Heavy and Tractor-Trailer Truck Drivers 3,238
- Industrial Truck and Tractor Operators 646
- Inspectors, Testers, Sorters, Samplers, and Weighers 326
- Installation, Maintenance, and Repair Workers, All Other 969
- Laborers and Freight, Stock, and Material Movers, Hand 972
- Light Truck or Delivery Services Drivers 971
- Packers and Packagers, Hand 647
- Production Workers, All Other 1,942
- Rail-Track Laying and Maintenance Equipment Operators 323
- Shipping, Receiving, and Traffic Clerks 322
- Transportation, Storage, and Distribution Managers 968

AN ESTIMATED TOTAL OF 14,565 PEOPLE IN THE LABORSHED AREA

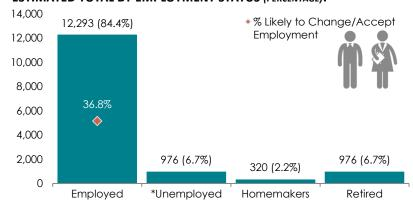
UNDEREMPLOYMENT (ESTIMATED):

- Low hours 2.2% (22)
- Low income 0.0%
- Mismatch of skills 2.2% (22)
- Total 4.4% (44)

(Individuals counted only once when estimating Total Underemployment.)



ESTIMATED TOTAL BY EMPLOYMENT STATUS (PERCENTAGE):



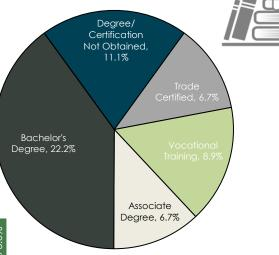
^{*}Employment status is self-identified by the survey respondent. The unemployment percentage does not reflect the unemployment rate published by the U.S. Bureau of Labor Statistics, which applies a stricter definition.

EMPLOYMENT STATS:

- 57.8% paid an hourly wage
- 86.7% are/were employed full-time
- 13.3% are/were employed part-time
- 21.1% are/were self-employed
- □ 18.4% hold two or more jobs
- Currently working an average of 47 hours/week

EDUCATIONAL LEVEL:

(55.6% HAVE AN EDUCATION BEYOND HIGH SCHOOL)



CURRENT BENEFITS:

Paid Vacation, 97.1% Paid Holidays, 94.3%

Health/Medical Insurance, 91
Pension/Refirement/401k, 88.6
Dental Coverage, 80.0%

Insurance,

Disability Insurance,

Vision Coverage, 60.0%

Flex Spending, 57.1%

Prescription Drug Coverage, 54.3%

DESIRED BENEFITS:

Health/Medical Insurance, 100%
Paid Holidays, 100%
Paid Holidays, 100%
Dental Coverage, 93.8%
Incentive Reward Programs, 87.5%
Pension/Retirement/401k, 87.5%
Prescription Drug Coverage, 87.5%
Vision Coverage, 87.5%
Life Insurance, 81.3%
Disability Insurance, 75.0%
Hiring Bonuses, 75.0%

TOP JOB SEARCH RESOURCES:

(For those seeking employment opportunities, by use.)

- Internet 80.5%
 - www.indeed.com
 - www.facebook.com
 - www.linkedin.com
- Networking through friends, family or acquaintances - 56.1%
- Newspapers 34.1%
- Private Employment Services 17.1%

LABOR CHARACTERISTICS

WAREHOUSE & DISTRIBUTION

OCCUPATION	OCCUPATIONAL CODE	MEAN WAGE	ENTRY WAGE	EXPERIENCED WAGE	MEDIAN WAGE	MEAN ANNUAL SALARY
Aircraft Mechanics and Service Technicians	49-3011	\$31.52	\$23.51	\$35.53	\$28.24	\$65,565
Automotive Body and Related Repairers	49-3021	\$22.95	\$17.40	\$25.73	\$22.09	\$47,741
Automotive Service Technicians and Mechanics	49-3023	\$20.25	\$14.16	\$23.30	\$19.97	\$42,124
Bus and Truck Mechanics and Diesel Engine Specialists	49-3031	\$24.55	\$18.52	\$27.57	\$24.42	\$51,066
Cargo and Freight Agents	43-5011	\$24.23	\$18.43	\$27.13	\$23.22	\$50,395
Cleaners of Vehicles and Equipment	53-7061	\$13.45	\$10.33	\$15.01	\$13.45	\$27,981
Dispatchers, Except Police, Fire, and Ambulance	43-5032	\$17.32	\$13.04	\$19.46	\$15.92	\$36,031
First-Line Supervisors of Mechanics, Installers, and Repairers	49-1011	\$31.10	\$18.01	\$37.64	\$32.21	\$64,683
First-Line Supervisors of Production and Operating Workers	51-1011	\$29.91	\$23.56	\$33.08	\$29.47	\$62,211
Heavy and Tractor-Trailer Truck Drivers	53-3032	\$21.81	\$15.54	\$24.94	\$21.72	\$45,362
HelpersProduction Workers	51-9198	\$16.23	\$13.35	\$17.67	\$15.91	\$33,750
Industrial Machinery Mechanics	49-9041	\$22.70	\$18.53	\$24.79	\$22.70	\$47,220
Industrial Truck and Tractor Operators	53-7051	\$17.89	\$13.95	\$19.86	\$17.53	\$37,210
Inspectors, Testers, Sorters, Samplers, and Weighers	51-9061	\$18.27	\$15.35	\$19.73	\$17.91	\$38,006
Installation, Maintenance, and Repair Workers, All Other	49-9099	\$21.63	\$16.47	\$24.21	\$21.05	\$44,998
Laborers and Freight, Stock, and Material Movers, Hand	53-7062	\$15.29	\$11.75	\$17.06	\$14.85	\$31,799
Light Truck or Delivery Services Drivers	53-3033	\$18.12	\$12.22	\$21.08	\$16.81	\$37,698
Logisticians	13-1081	\$34.31	\$21.27	\$40.83	\$31.44	\$71,366
Machine Feeders and Offbearers	53-7063	\$16.44	\$13.62	\$17.85	\$16.99	\$34,191
Maintenance and Repair Workers, General	49-9071	\$19.31	\$15.51	\$21.21	\$18.80	\$40,166
Packers and Packagers, Hand	53-7064	\$13.69	\$11.00	\$15.03	\$12.84	\$28,470
Production Workers, All Other	51-9199	\$18.54	\$13.94	\$20.84	\$16.22	\$38,565
Production, Planning, and Expediting Clerks	43-5061	\$20.49	\$15.98	\$22.75	\$19.28	\$42,625
Shipping, Receiving, and Traffic Clerks	43-5071	\$16.85	\$12.88	\$18.84	\$16.69	\$35,051
Transportation, Storage, and Distribution Managers	11-3071	\$45.38	\$33.94	\$51.10	\$43.11	\$94,391
Weighers, Measurers, Checkers, and Samplers, Recordkeeping	43-5111	\$17.73	\$16.89	\$18.14	\$17.85	\$36,871

The 2021 lowa Wage data for the Rock Rapids, IA Laborshed area was produced by the Labor Force & Occupational Analysis Bureau to provide communities local information on wages by occupation. The source of the wage and employment data is based on the May 2020 OES estimates. Additional occupational wage and employment data can be found at www.iowalmi.gov/laborshed.